SLEEPING BEAUTY

BEDROOM BECALS

Enchant your bedroom with Princess Aurora's Forrest Friends!





YOU WILL NEED

Home laser or inkjet printer.

Full page (8.5" x 11") removable inkjet/laser labels.

Scissors.

HAVE AN ADULT HELP YOU WITH THIS ACTIVITY!




DIRECTIONS:


- 1. Print the following pages on your labels.
- 2. Cut out each forrest friend image along the dotted cut line.
- 3. Choose areas you wish to display your forrest friends.
- 4. Carefully remove the release liner from the back of your labels.
- 5. Apply your cutouts carefully to avoid creases and air bubbles.



First Time on Diamond Edition Blu-ray[™] and Digital HD










On Blu-ray[™] Combo Pack and Digital HD October 7






On Blu-ray[™] Combo Pack and Digital HD October 7




Overlap Area - Glue or tape below the following page.



Overlap Area - Glue or tape below the following page.



Overlan Area - Glue or tape below the following page.



Overlap Area - Glue or tape below the following page.





On Blu-ray[™] Combo Pack and Digital HD October 7