



Build Barbie And Her Friends' Homes!

A: Barbie Dreamhouse

B: House of Ken

C: The Raquelle Mansion

D: House of Nikki

E: The Ryan Mansion F: Casa de Teresa

Your house will look like this:



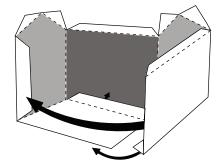


INSTRUCTIONS

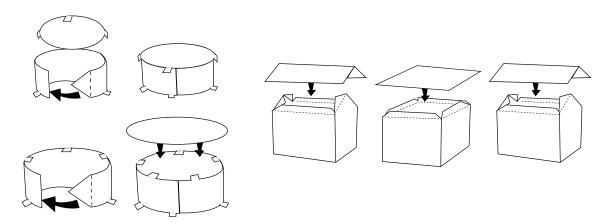
1. Use safety scissors to cut around the solid black lines. Ask a grownup if you need help.



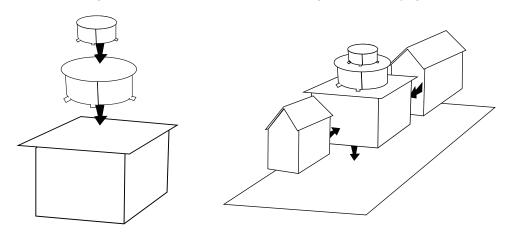
- 2. Fold along the dotted lines.
- 3. Glue tabs in number order on buildings 1, 2 and 3.



4. Once buildings are dry, affix roofs 1, 2 and 3 as well as turret pieces.

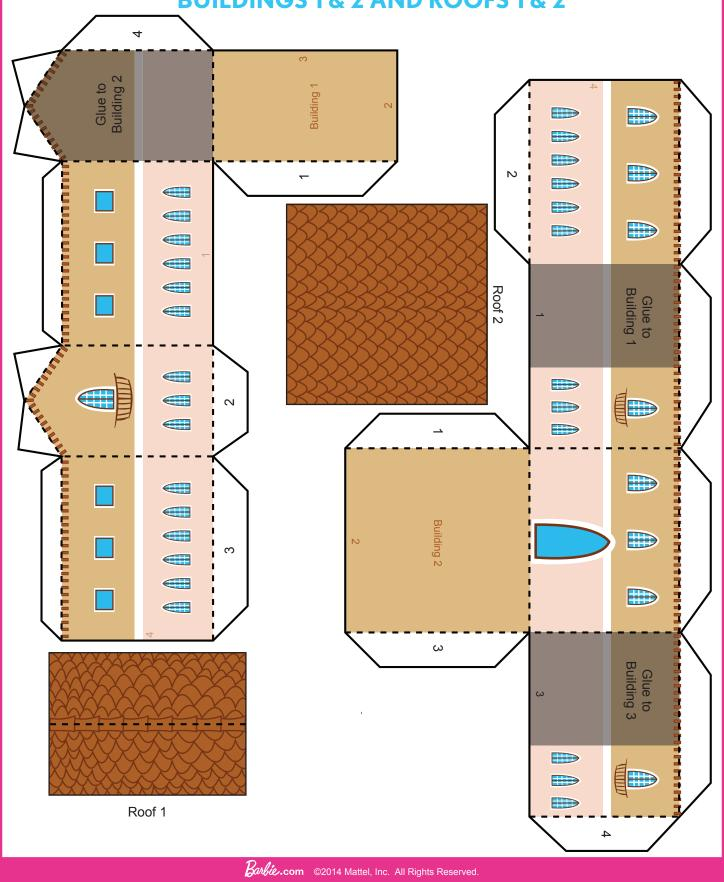


5. Glue buildings 1, 3 and turret pieces to building 2. When dry, glue to base.



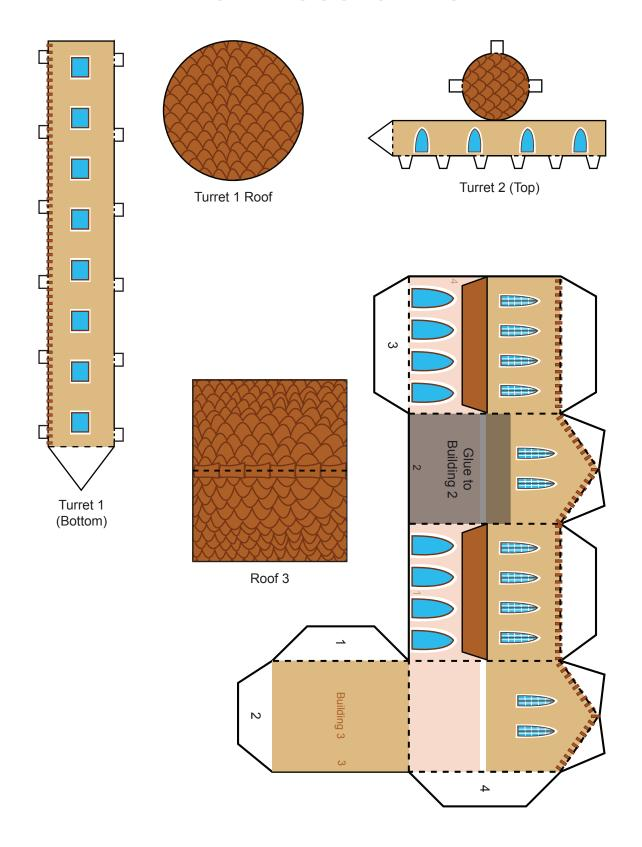


BUILDINGS 1 & 2 AND ROOFS 1 & 2



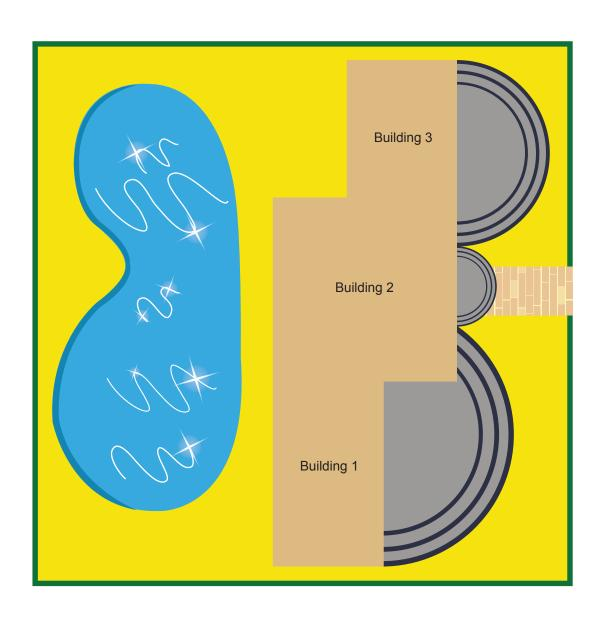


BUILDING 3 & TURRETS





BASE

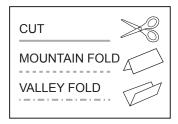




Teresa

INSTRUCTIONS

- 1. Use safety scissors to cut out Teresa. Ask a grownup if you need help.
- 2. Cut along the solid lines and fold on the dotted lines.



3. Glue or tape together the front and back of the play pieces.

Your Teresa will look like this:



