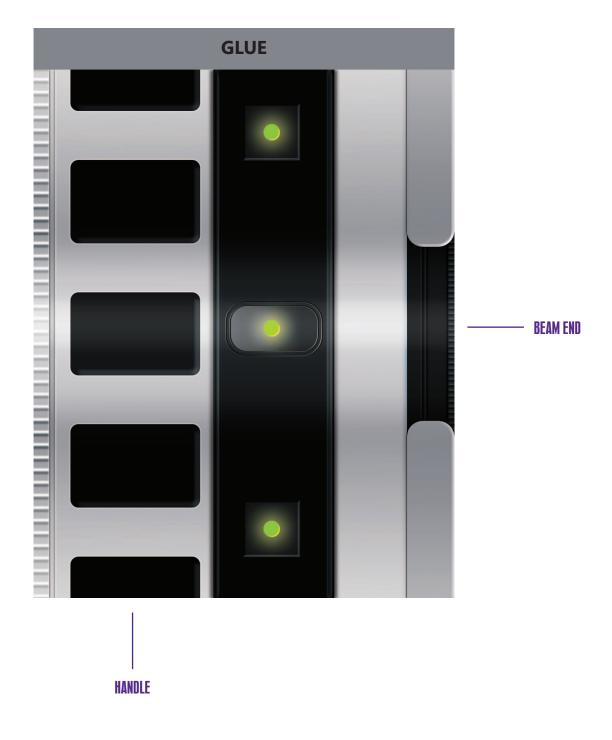


Lightsabers




Lightsaber Instructions

- 1. Print at 100% (do not scale down) and cut out the hilt you want to use.
- 2. For Yoda's lightsaber shoto: Glue or tape hilt around an empty toilet paper roll.
- 3. For the generic Jedi's lightsaber: Glue or tape hilt around an empty paper towel roll.
- 4. For Darth Maul's double-bladed lightsaber: Use clear tape or duct tape to connect two paper towel rolls end to end. Then glue or tape hilt around the connected paper towel rolls.






BEAM END





CONNECT WITH OTHER END



BEAM END





CONNECT WITH OTHER END



BEAM END



