


©2015 & TM Lucasfilm Ltd.



















C-3PO & R2-D2



111

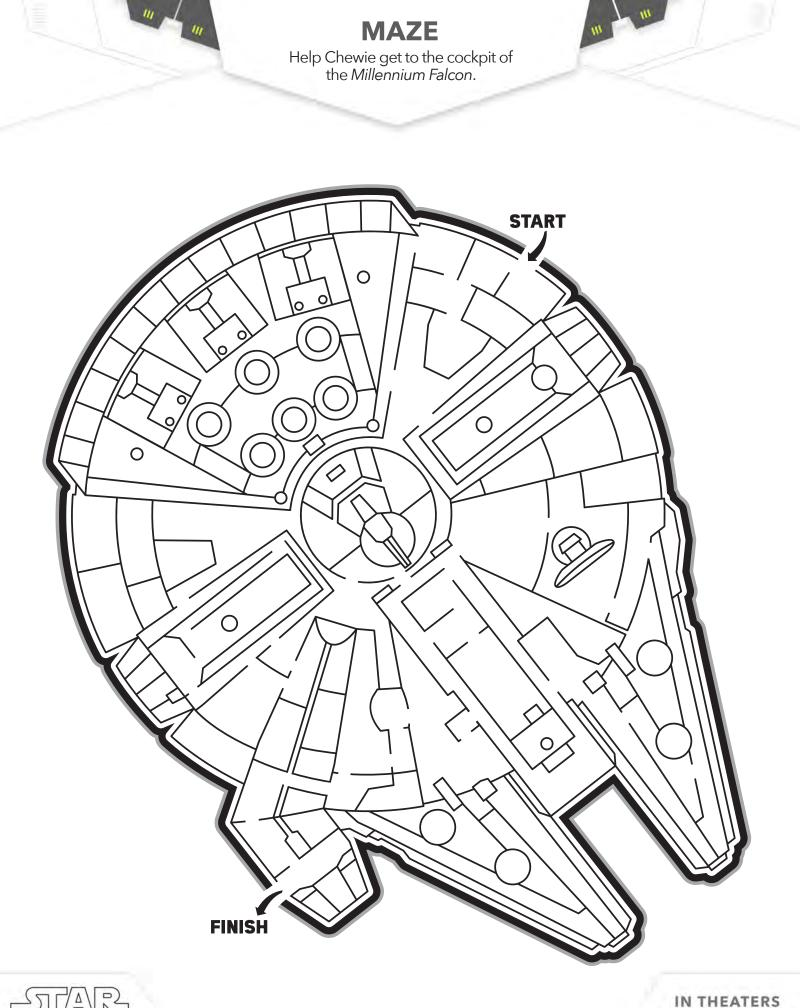
111

11





STORMTROOPERS



©2015 & TM Lucasfilm Ltd.

DOOR HANGER

CUT

2

11 1



CUT

IN THEATERS **DECEMBER 18** ©2015 & TM Lucasfilm Ltd.

YOU



111



Cut out the console buttons for maximum control.





CONSOLE PANEL

111

111

11 - 11

Ask an adult to cut out these console panels and create your own personal cockpit design.



Cut out the console buttons for maximum control.







CONSOLE PANEL

11

111

Ask an adult to cut out these console panels and create your own personal cockpit design.




Cut out the console buttons for maximum control.













MEMORY GAME

- Ask an adult to cut out all of the game pieces along the dotted lines, so that each piece has two hexagons (one a picture from the film and one with the title), connected on the "FOLD" line.
- Carefully fold the game pieces so the picture is on one side and the title is on the flip side; glue or tape the two sides together.
- Place on a flat surface, picture side down, and mix up the game pieces.
- Each player takes a turn flipping over two game pieces to try to make a pair. Matching pairs are removed from the game surface. Mismatched pairs are turned back over and left on the game surface. Keep taking turns until all pairs are matched.
- Player with the most pairs at the end wins.

11











MEMORY GAME

0-

111



IN THEATERS DECEMBER 18 IN 3D, REALD 3D AND IMAX 3D

©2015 & TM Lucasfilm Ltd.



IN THEATERS DECEMBER 18 IN 30, REAL D 3D AND IMAX 30

©2015 & TM Lucasfilm Ltd.

IN THEATERS DECEMBER 18

@2015 & TM Lucastim Ltd.





IN THEATERS DECEMBER 78

· Colse Mulucasimula



<u>n</u>

0/-

111



IN 3D, REALD 3D AND IMAX 3D

©2015 & TM Lucasfilm Ltd.



IN THEATERS DECEMBER 18 IN 30, REALD 3D AND IMAX 30

©2015 & TM Lucasfilm Ltd.

IN THEATERS DECEMBER 18

@2015 & TM Lucastim Ltd.



IN THEATERS **DECEMBER 18** ©2015 & TM Lucasfilm Ltd.

IN THEATERS OF CENNEEP 78

· Roise Mulucesim Lec



n

0-

111



©2015 & TM Lucasfilm Ltd.



IN THEATERS DECEMBER 18 IN 30, REAL D 3D AND IMAX 30

©2015 & TM Lucasfilm Ltd.

IN THEATERS DECEMBER 18

2015 & TM Lucastim Ltd.



IN THEATERS **DECEMBER 18** ©2015 & TM Lucasfilm Ltd.

IN THEATERS DECEMBER

· Roise Mulucasim Lic



LEARN TO MAKE A JAKKU DELICACY. NO TRADING WITH UNKAR PLUTT REQUIRED.



REY'S PORTION BREAD // RECIPE

Like the blue milk Aunt Beru served in A New Hope, food is a comforting part of home life whether you're living on a moisture farm or forced to scavenge with the junk traders on Jakku. In Star Wars: The Force Awakens, Rey receives her portions and heads back home, where she adds liquid and, like magic, it instantly changes into bread.

Now you can recreate this magical meal by making your own version of Rey's Portion Bread in under a minute. Pour the ingredients into a cup, add liquid and heat, and just like that – you've got a fluffy, sweet, portable bread ready to take with you to the junkfields. Happy scavenging!

REY'S JAKKU PORTION BREAD

INGREDIENTS:

1/2 teaspoon vegetable oil
4 tablespoons cake flour
1-1/2 tablespoons sugar
1/2 teaspoon matcha powder
1/4 teaspoon baking powder
pinch of salt
2 tablespoons whole milk
1/4 teaspoon vanilla extract

DIRECTIONS:

- 1. Place the oil in a mug and swirl around to grease the inside.
- 2. Add the cake flour, sugar, matcha, baking powder and salt into the mug, stirring together.
- 3. Pour in the milk and vanilla, then cook in the microwave on high for 45 seconds.
- 4. Let cool slightly and serve.

Not so hard – just be on the lookout for Unkar Plutt's thugs.

Courtesy of Jenn Fujikawa for StarWars.com



ON DIGITAL HD APRIL 1

ON BLU-RAY[™] APRIL 5

PG-13 🝩



©2016 & TM Lucasfilm Ltd.